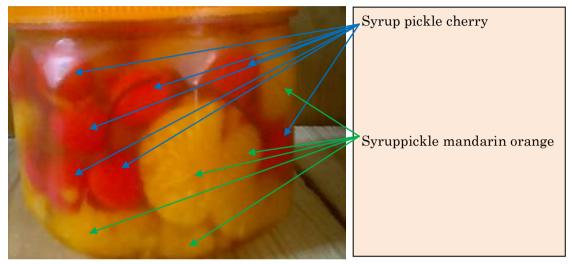
Quality texture of syrup pickle fruit seen in ultrasound

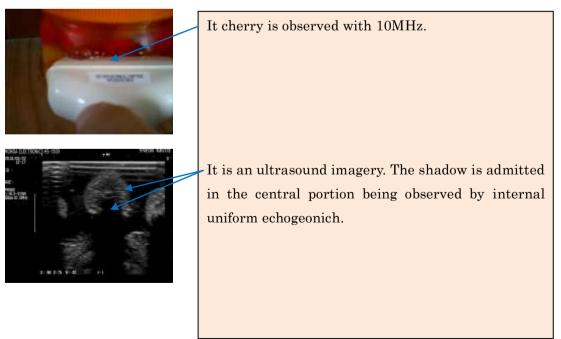
March 22, 2010 go to http://syuzou.awk.jp/ Ultrasound laboratory issue Shuzo Arakaki

The photograph moved the syrup pickle of the cherry and the mandarin orange to a plastic container.



The fruit which in container is delicious Judge match. Let's use the ultrasound

The medical treatment ultrasound scans because it uses the medical treatment ultrasound device and look well, please this time. It observes it by supersonic wave 10MHz.




Another cherry is observed




Another cherry is observed with 10MHz.



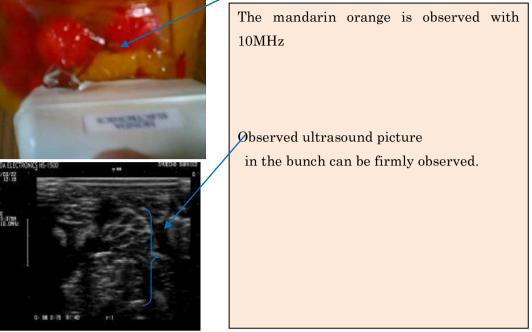
It is a description only of the outline on the surface, the rear side or more of outline 1mm of the surface guessed to be a cherry from shape pulls the shadow, and the inside cannot be observed.





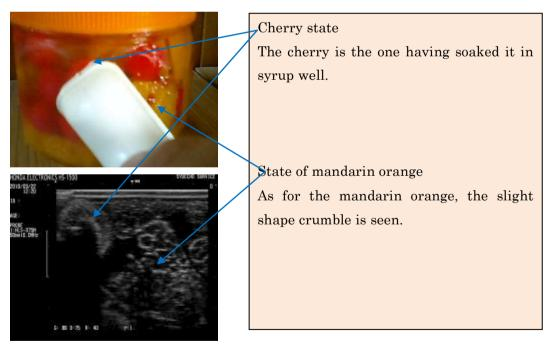
①Cherry crack sidephotograph Theytexturesw eetandsofty Thetaste that is not the water. ..cherry.. hard

Shortax is observation of mandarino range



Axis of length of mandarin orange observation

ο



Ultrasonic nondestructive testing done by half this play. It is useful for material pic up that puts the match in the patissier contest. Do at the probability of 30 percent this time? It drank and the cherry was observed.